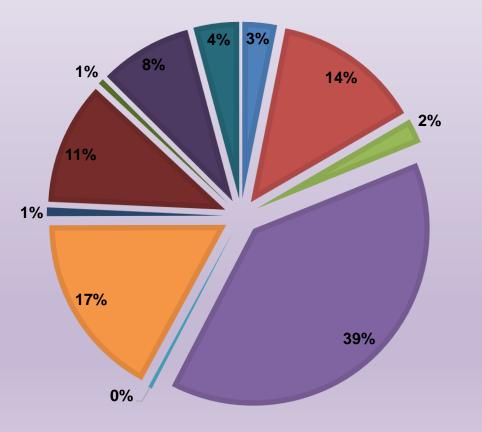


Saskatchewan Polytechnic

Recognition of Prior Learning (RPL) Statistics 2014-15

PLAR course requests by school Total 1186 for 2014-15

PLAR CHALLENGES



Arts and Sciences 3% (37)

Business 14% (160)

Construction 2% (27)

■ Health Sciences 39% (459)

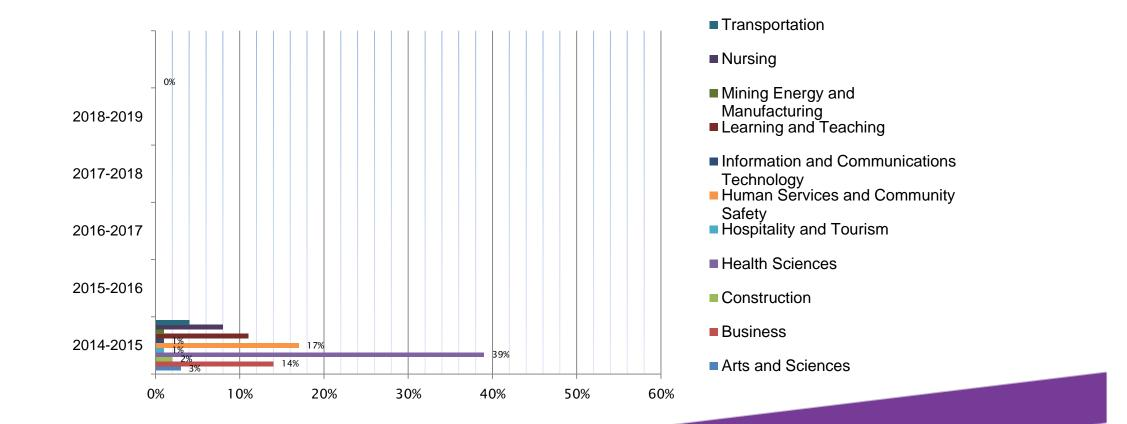
Hospitality and Tourism >1% (4)

- Human Services and Community Safety 17% (202)
- Information and Communication Technology 1% (9)
- Learning and Teaching 11% (133)

Mining Energy and Manufacturing >1% (6)
Nursing 8% (100)

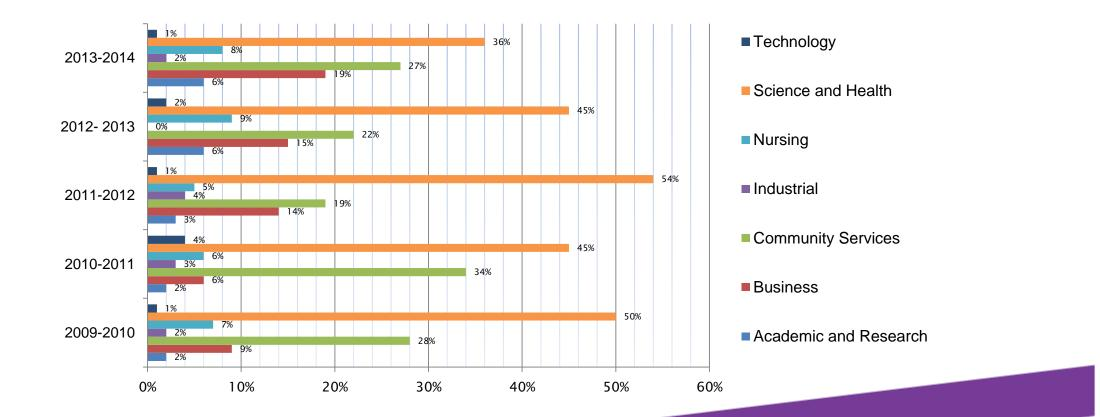
Transportation 4% (49)

5 year PLAR comparative by Saskatchewan Polytechnic Schools



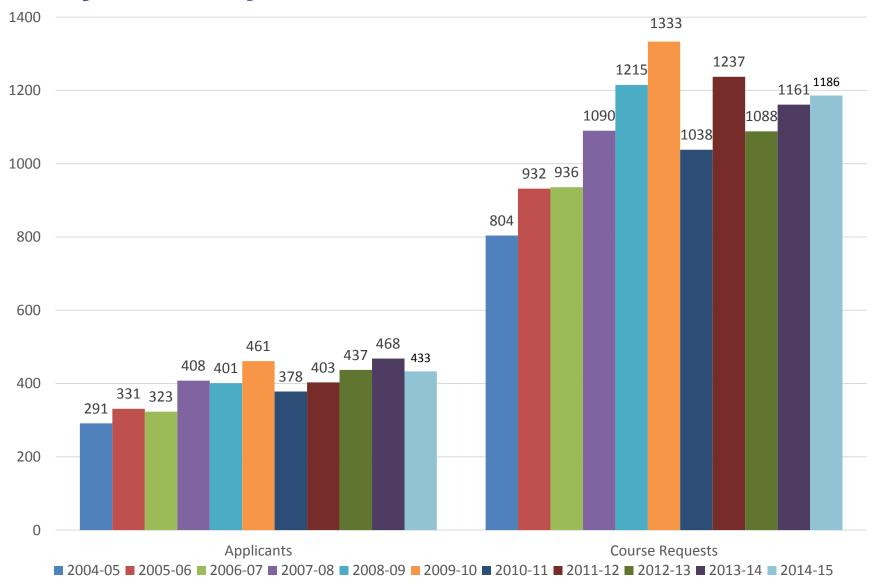


5 year PLAR comparative by Saskatchewan Polytechnic (formerly SIAST) divisions

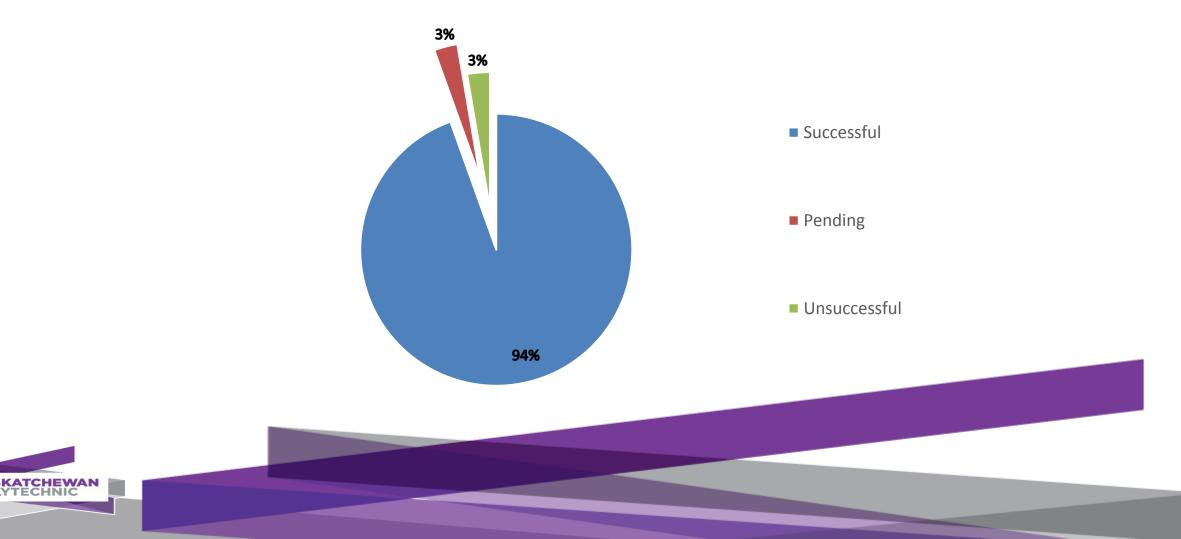




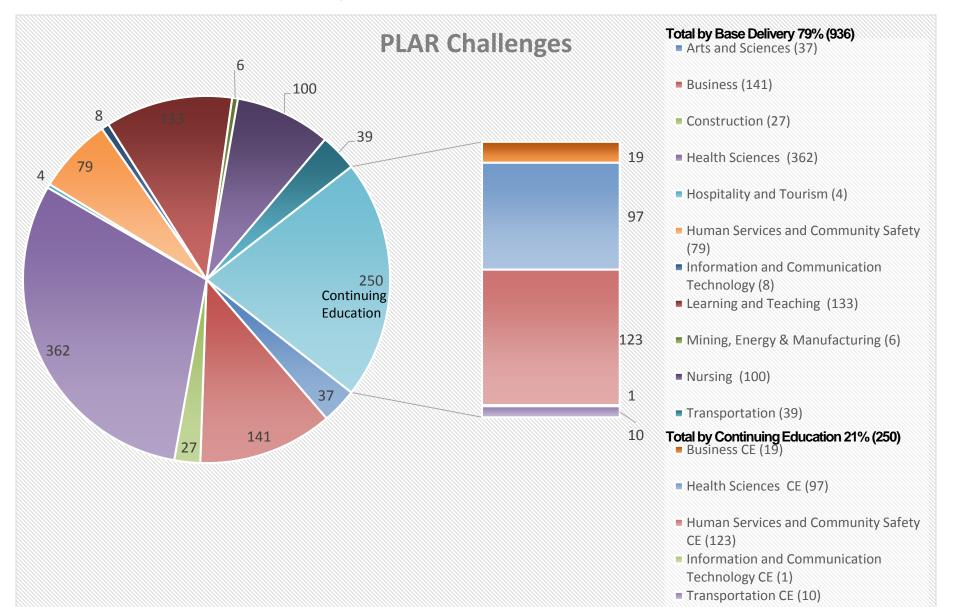
PLAR student activity 10 year comparison



Status of 1186 PLAR course requests Saskatchewan Polytechnic wide 2014-15



Continuing education activity compared to base activity PLAR 2014-15



Arts and Sciences (37)				
Continuing Care Assistant	Architectural Technologies	Geomatics/Surveying Engineer Tech	Health Information Management	Veterinary Technology
6	1	1	1	1
Advanced Care Paramedic	Building Systems Technician	Commercial Pilot	Other	
1	3	16	7	



Business (160)					
Accountancy	Business Certificate	Financial Services	Marketing	Office Education	
1	8	1	1	121	
Pesticide Application	Other				
18	10				

Construction (27)		
Building Systems Technician		
27		



		Health Sciences (459)		
Advanced Care Paramedic	Continuing Care Assistant	Dental Hygiene	Pharmacy Technician	Other
24	405	24	4	2

Hospitality and Tourism (4)		
Culinary Arts		
4		



Human Services and Community Safety (202)					
Correctional Studies	Disability Support Worker	Early Childhood Education Cert/Dip	Educational Assistant		
5	16	136	12		
Funeral Service	Occupational Healthy and Safety Practitioner	Therapeutic Recreation	Youth Care Worker Cert/Dip		
4	8	3	11		
Other					
7					

Information Communication Technology (9)				
Library and Information Technology	Computer Networking Technician	Other		
2	1	6		



Learning and Teaching (133)		
Faculty Certificate Program	Recognition of Prior Learning Practitioner	
133	0	

Mining, Energy and Manufacturing Programs (6)				
Building Systems TechnicianCAD and Manufacturing TechnologyGeomatics and Surveying Engineering TechnologyWelding				
1	3	1	1	



Nursing (100)				
International Educated Nurses	Nursing Re-Entry	Perioperative Nursing/RN	Practical Nursing	Practical Nursing Re-Entry
79	6	8	3	4

Transportation (49)				
Commercial PilotHeavy Equipment/ Truck and TransportHeavy Equipment OperatorWarehouse Worker				
16	1	10	22	



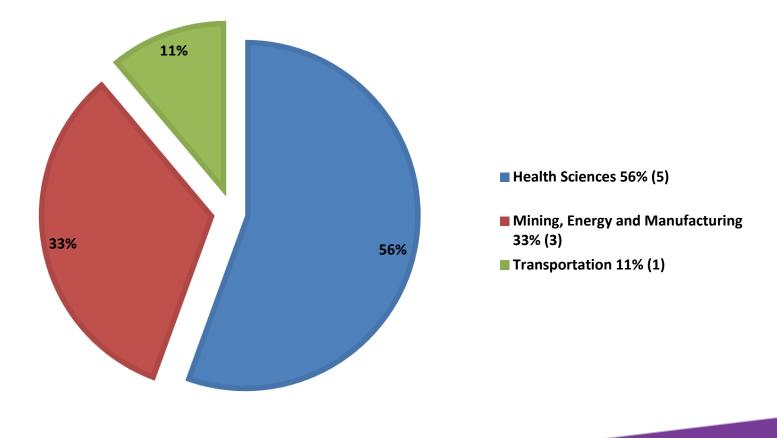
Status of Dual Credit courses Saskatchewan Polytechnic 2014-15 (9)

Dual Credit courses 2014-2015 (pilot)	Saskatchewan Polytechnic School	Students registered	Successful students	Percentage of successful grades
DRFT 390	Mining, Energy and Manufacturing	3	3	100%
MEAS 182	Transportation	1	1	100%
MED 161	Health Sciences	2	2	100%
MTER 180	Health Sciences	3	3	100%





Dual Credit course registration by Saskatchewan Polytechnic Schools for 2014-15





SaskPolytech Transfer Credit 2014-15

Transfer Credit 7-Year Comparative	2008-09	2009-10	2010-11	2011-12	2012-13	2013-14	2014-15
Total transfer credit granted	2160	2175	2005	2218	2291	2069	2263
Total transfer credit granted from within Saskatchewan	1757	1787	1735	1880	1705	1619	1270
Total transfer credit granted from outside Saskatchewan	354	198	246	246	368	246	310
Total transfer credit granted from outside Canada	49	190	24	92	218	204	178
Total number of students receiving transfer credit	322	859	819	833	932	930	886

Equivalency Credit 7-Year Comparative	2008-09	2009-10	2010-11	2011-12	2012-13	2013-14	2014-15
Total equivalency credit granted for transfers within SIAST/Saskatchewan Polytechnic	642	503	533	617	617	470	505
Total number of students receiving equivalency credit	153	256	266	293	293	267	237

Note: Equivalency credit numbers are included in the overall transfer credit statistics

