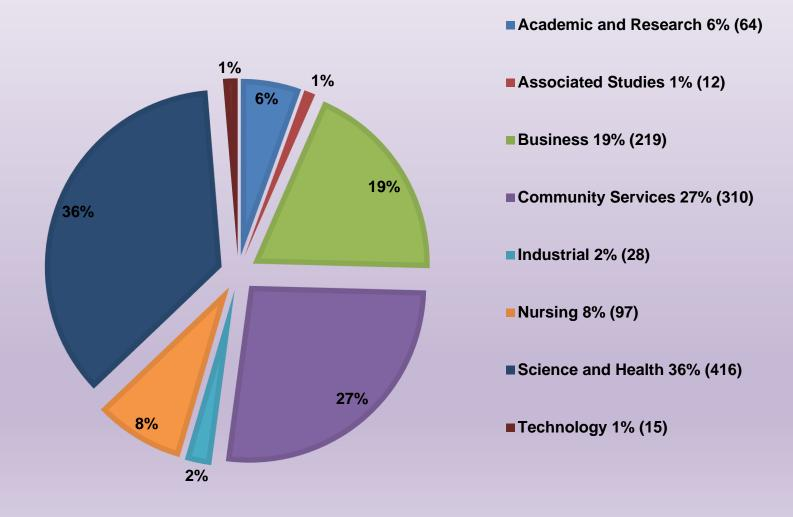


Saskatchewan Polytechnic

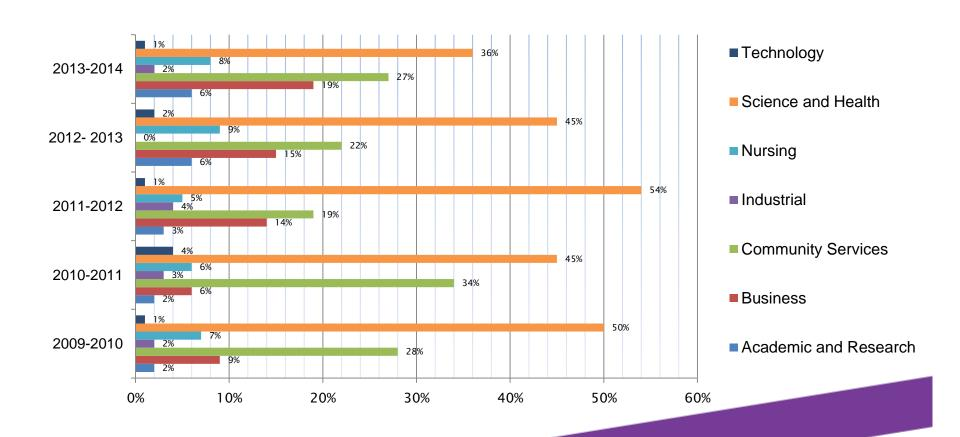
Recognition of Prior Learning (RPL) Statistics 2013-14

PLAR course requests by division Total 1161 for 2013-14

PLAR CHALLENGES

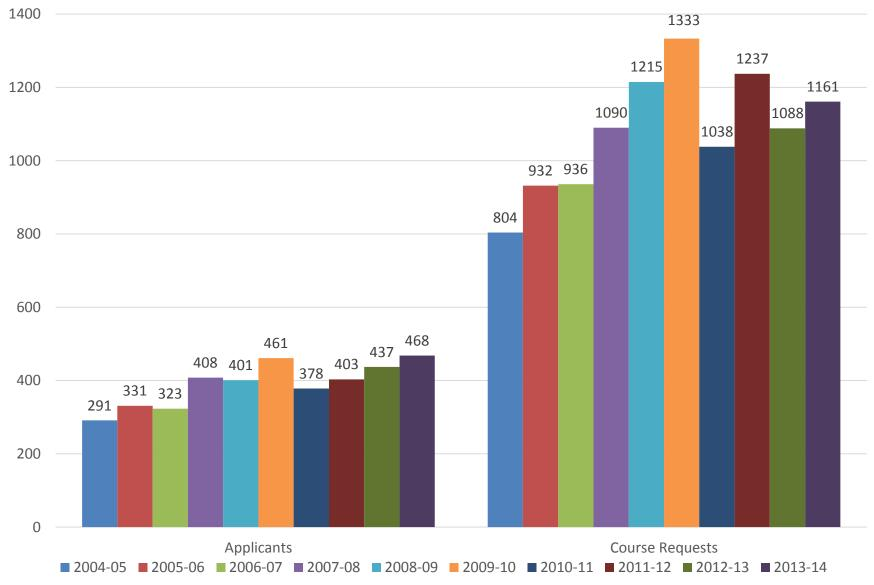


5 year comparative by Saskatchewan Polytechnic divisions

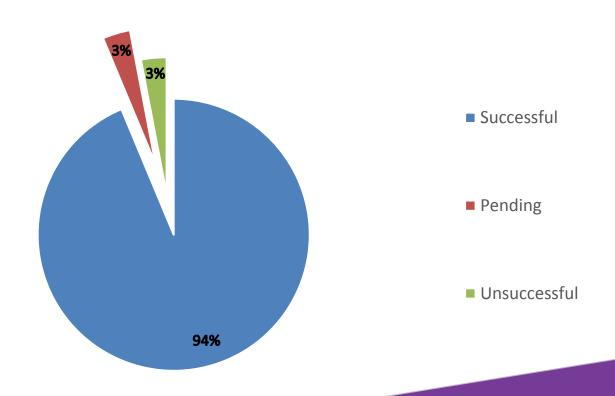




PLAR student activity 10 year comparison

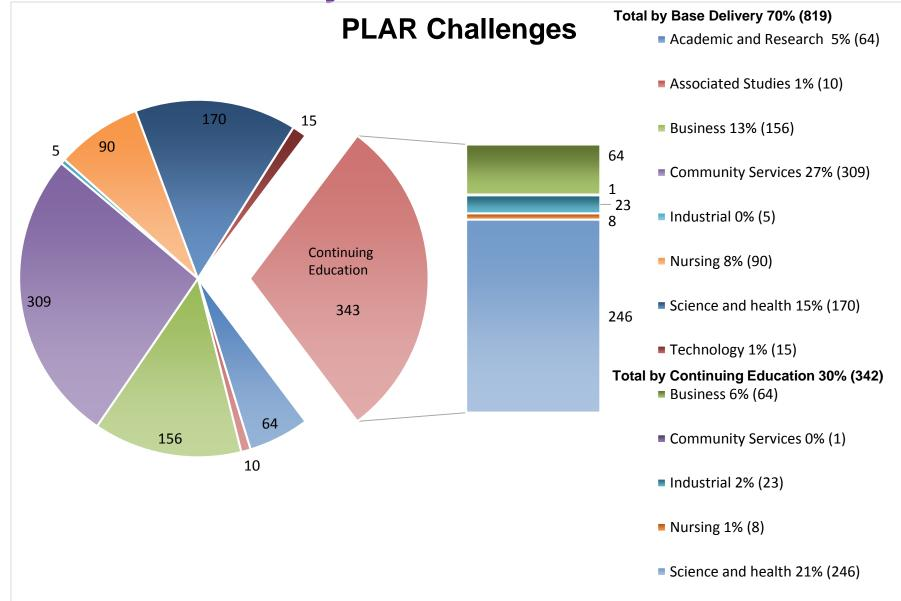


Status of 1161 course requests Saskatchewan Polytechnic wide 2013-14





Continuing education activity compared to base activity PLAR 2013-14



Academic and Research (64)				
Faculty Certificate Program Recognition of Prior Learning Practitioner				
57	7			

Associated Studies (12)					
Aboriginal Policing Preparation	Architectural Technologies	Educational Assistant	Early Childhood Education	Computer Networking Technician	
1	1	1	2	2	
Library & Information Technology	Practical Nursing				
2	3				



Continued on next page

Business (219)					
Administration	Business	Business Information Systems	Human Resources	Medical Transcriptionist	
1	6	1	2	6	
Office Education	Pesticide Application				
181	22				



Community Services (310)					
Aboriginal Policing Preparation	Correctional Studies	Disability Support Worker	Early Childhood Education		
1	162	2	77		
Educational Assistant	Funeral Service	Hotel & Restaurant Management	Library & Information Technology		
20	14	5	14		
New Media Communications	Professional Cooking	Therapeutic Recreation	Youth Care Worker		
2	5	5	3		



Industrial (28)				
Heavy Equipment Operator	Welding			
27	1			

Nursing (97)					
International Educated Nurses	OH&S Practitioner	Nursing Re-Entry			
61	20	6			
Practical Nursing	Practical Nurse Re-Entry				
9	1				



Continued on next page

Science and Health Programs (416)						
Advanced Care Paramedic	Continuing Care Assistant	Combined Laboratory & X- ray	Dental Hygiene	Health Information Management		
1	383	1	17	10		
Medical Laboratory Assistant	Medical Laboratory Technology					
2	2					



Continued on next page

Technology Programs (15)						
Architectural Technologies	Building Systems Technician	Civil Engineering Technology	CAD and Manufacturing Technology	Computer Systems Technology		
3	1	2	1	2		
Electrician	Electronic Systems Engineering	Engineering Design/Draft Tech	Mining Engineering Technology	Resource and Environmental Law		
1	1	2	1	1		



SaskPolytech Transfer Credit 2013-14

Transfer Credit 7-Year Comparative							
	2007-08	2008-09	2009-10	2010-11	2011-12	2012-13	2013-14
Total transfer credit granted	1669	2160	2175	2005	2218	2291	2069
Total transfer credit granted from within Saskatchewan	1400	1757	1787	1735	1880	1705	1619
Total transfer credit granted from outside Saskatchewan	225	354	198	246	246	368	246
Total transfer credit granted from outside Canada	44	49	190	24	92	218	204
Total number of students receiving transfer credit	347	322	859	819	833	932	930
Equivalency Credit 7-Year Comparative	2007-08	2008-09	2009-10	2010-11	2011-12	2012-13	2013-14
Total equivalency credit granted for transfers within SIAST	758	642	503	533	617	617	470
Total number of students receiving equivalency credit	183	153	256	266	293	293	267

Note: Equivalency credit numbers are included in the overall transfer credit statistics



5 year Transfer Credit Comparative

