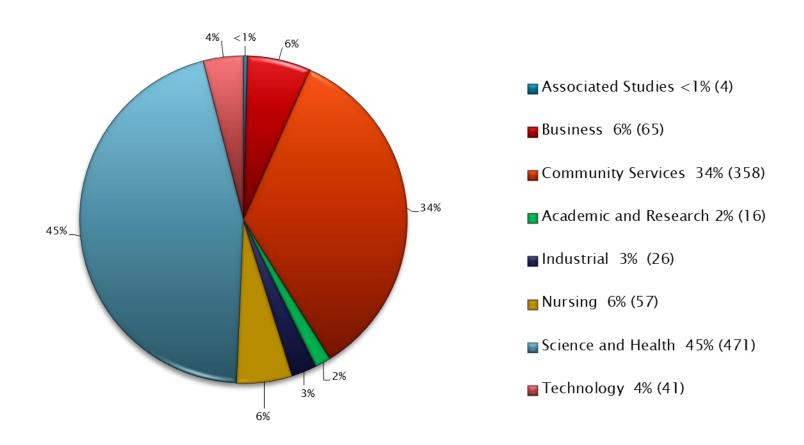
SIAST Recognition of Prior Learning (RPL)

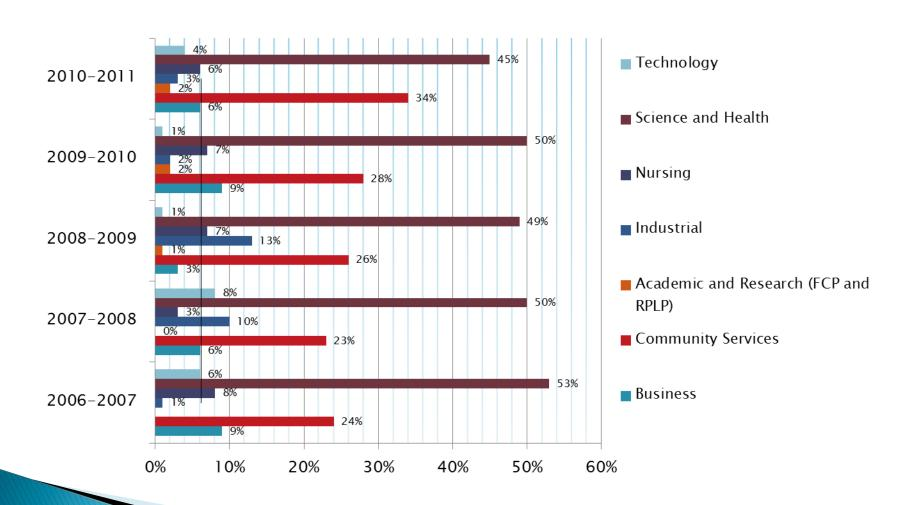
Statistics 2010-11



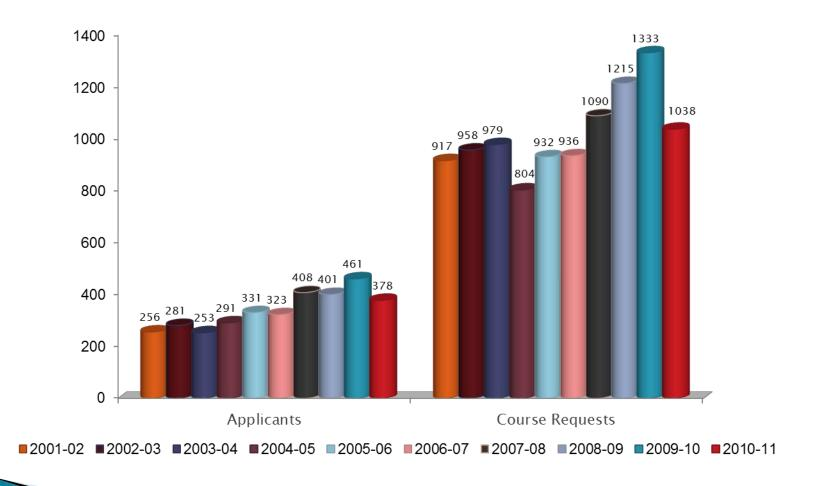
PLAR course requests by division Total 1038 for 2010-11



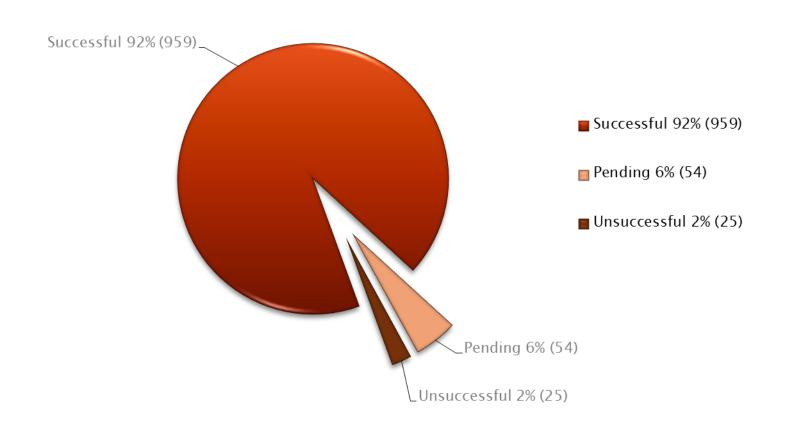
5 year comparative by SIAST division



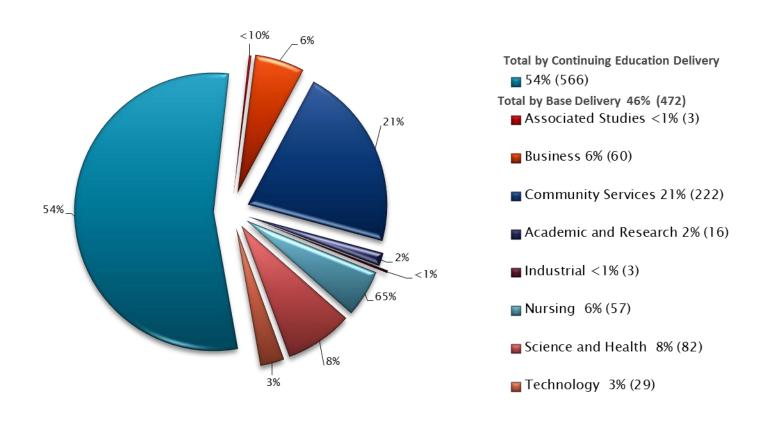
PLAR student activity 10 year comparison



Status of 1038 course requests SIAST wide 2010-11



Continuing education activity compared to base activity PLAR 2010-11



Transfer Credit

| Transfer Credit 7-Year Comparative | 2004-05 | 2005-06 | 2006-07 | 2007-08 | 2008-09 | 2009–10 | 2010-11 |
|--|---------|---------|---------|---------|---------|---------|---------|
| Total transfer credit granted | 1347 | 1234 | 1299 | 1669 | 2160 | 2175 | 2005 |
| Total transfer credit granted from within Saskatchewan | 1120 | 1066 | 1113 | 1400 | 1757 | 1787 | 1735 |
| Total transfer credit granted from outside Saskatchewan | 214 | 126 | 150 | 225 | 354 | 198 | 246 |
| Total transfer credit granted from outside Canada | 13 | 42 | 36 | 44 | 49 | 190 | 24 |
| Total number of students receiving transfer credit | * | 368 | 304 | 347 | 322 | 856 | 819 |

| Equivalency Credit 7–Year Comparative | 2004-05 | 2005-06 | 2006-07 | 2007-08 | 2008-09 | 2009-10 | 2010-11 |
|---|---------|---------|---------|---------|---------|---------|---------|
| Total equivalency credit granted for transfers within SIAST | 519 | 838 | 680 | 758 | 642 | 503 | 533 |
| Total number of students receiving equivalency credit | * | 163 | 181 | 183 | 153 | 256 | 266 |

^{*}these numbers were not calculated for the 2004–2005